

## Optimal RAASi in the patient with CKD/HF: interpreting guidelines through the lens of recent data

A growing number of patients with the dual burden of chronic kidney disease (CKD) and cardiovascular disease has prompted a close collaboration between nephrologists and cardiologists in recent years. Hyperkalaemia is a common topic of discussion, as both specialties focus on optimizing renin-angiotensin-aldosterone system inhibitors (RAASi) therapy in patients with CKD and heart failure. In advanced stages of CKD, 40 to 50 percent of patients suffer from hyperkalaemia, particularly those with diabetes mellitus and patients on RAASi medication, whereas as many as 40 to 50 percent of patients with severe heart failure on spironolactone therapy also experience hyperkalaemia.

The 2021 KDIGO Clinical Practice Guideline for the **Management of Blood Pressure in Chronic Kidney Disease** highlights that patients should, whenever possible, be put on the maximum approved dose of angiotensin-converting enzyme (ACE) inhibitors or angiotensin receptor blockers (ARB). Even when these are used in doses that no longer affect blood pressure, the additional anti-proteinuric benefits and renoprotective qualities remain, justifying this recommendation. In addition, proteinuria and the urine albumin-creatinine ratio (uACR) are becoming recognized risk factors for cardiovascular events and heart failure outcomes among cardiologists. The 2021 European Society of Cardiology and 2022 Heart Failure Society of America guidelines stipulate four fundamental management strategies for heart failure with reduced ejection fraction (HFrEF), emphasizing RAAS inhibition as the key component in the treatment of acute and chronic heart failure. Besides ACE inhibitors and angiotensin receptor/neprilysin inhibitors (ARNIs), beta-blockers and mineralocorticoid receptor antagonists (MRAs) are also included in this multimodal treatment.



Panellist: Shelley Zieroth, Canada



Panellist: Biff F. Palmer, USA



Panellist: **Maria Soler,** Spain



Moderator: Smeeta Sinha, UK



Figure 1. Cardiorenal patients are at increased risk of hyperkalaemia

From the perspective of nephrology, using maximum doses of RAAS inhibitors amplifies the anti-proteinuric effect even when there is no major change in blood pressure, but it also carries a risk of acute kidney injury. Nevertheless, a slight rise of creatinine which may accompany the initial administration of ACEi or ARBs is less likely to occur at high doses in the absence of a considerable change in blood pressure.

In both CKD and heart failure populations, RAASi therapy is associated with lower mortality and fewer significant adverse cardiac events. The benefit occurs regardless of the target dose, but the protective properties grow with increased dosage, provided that safety monitoring is maintained. On the other hand, down-titration of RAASi therapy is associated with increased mortality in CKD, heart failure, and diabetes, while the highest risk emerges with discontinuation of RAASi therapy, both due to dysregulated blood pressure and hyperkalaemia. In the



event of hyperkalaemia, patients are less likely to be reintroduced to disease-modifying therapy, such as ACEi and ARBs in proteinuric kidney disease or ACEi/ARBs/sacubitril/valsartan/MRA in HFrEF, and it is crucial to explore opportunities to manage hyperkalaemia, such as a low potassium diet, potassium binders, and diuretics.

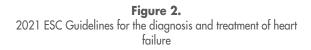
## Approach to RAASi-associated hyperkalaemia

Traditional hyperkalaemia treatment options have their limitations. Diets low in potassium are difficult to adhere to, and restricting potassium-rich foods can lead to constipation and worsen chronic hypertension. The efficacy of diuretics depends on residual renal function. They increase the risk of gout and diabetes and, depending on the diuretic chosen, they may cause volume contraction provoking an azotemic response, cause hypomagnesemia, and raise uric acid levels. Traditional potassium binders such as sodium polystyrene sulfonate have not been tested for their long-term efficacy and they may produce gastric irritation, anorexia, nausea, vomiting, constipation, and occasional diarrhoea. Their hard, gritty texture and disagreeable flavour may reduce their palatability. They also carry a significant risk of hospitalization and death due to serious gastrointestinal adverse effects.

Hyperkalaemia in patients receiving RAASi often prompts the discontinuation or dose-reduction of this therapy, even though it can generally be managed by merely monitoring potassium. European Society of Cardiology Guidelines from 2021 advises that the administration of potassium binders to control chronic or recurrent hyperkalaemia may permit the initiation or up-titration of RAASi if potassium levels are closely monitored. In addition, potassiumlowering therapy should be continued unless an alternative treatable aetiology for hyperkalaemia is identified.

2021 ESC GUIDELINES FOR THE DIAGNOSIS AND TREATMENT OF ACUTE AND CHRONIC HEART FAILURE ESC guidelines key message for pharmacological treatments indicated in patients with (NYTA/class) II-V) HFZEr (LVEF 540%): ACEI or ARNI, beat-blockers, MRA, and SCHZ inhibitors are recommended as correstored therapies for patients with HFZE

Recommendations	Class*	Levelb	5.2.2 General principles of pharmacotherapy for
An ACEi is recommended for patients with HFrEF to reduce the risk of HF hospitalization and death.	1	A	Hallow with reduced preferring fractions Production of the memoryagonamic denotron (PAAA) and their, menuic primer with appointmin commercing equity the solutions of the solution of the solution of the test solution, and memoryacorosci and with Heff. The tattors, and evaluation of the solution of the solution in the solution of the solution of the solution of the Heff. The task of an extension of the solution of the Heff. The task of an extension of the solution in the commendation of the solution of the solution in the commendation of the solution of the solution the commendation of the solution of the solution memory and the solution of the solution of the particle between any AMA may be considered as its the particular of the solution
A beta-blocker is recommended for patients with stable HFrEF to reduce the risk of HF hospitalization and death.	1	A	
An MRA is recommended for patients with HFrEF to reduce the risk of HF hospitalization and death.	1	A	
Dapagiiflozin or empagliflozin are recommended for patients with HFrEF to reduce the risk of HF hospitalization and death.	1	A	
Sacubitril/valsartan is recommended as a replacement for an ACE in patients with HFrEF to reduce the risk of HF hospitalization and death.	- 1	в	



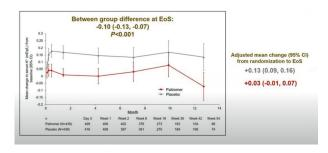
The traditional potassium binders, such as sodium polystyrene sulfonate, have rather unpleasant and potentially serious side effects. The novel binders, such as sodium zirconium cyclosilicate (SZC) and patiromer, have proven to be remarkably effective, even for shorter periods of use, intending to keep patients on RAASi. In long-term SZC studies, most patients treated for hyperkalaemia who were on RAASi therapy at baseline maintained the same dose or increased their RAASi dose. In terms of heart failure, data is being obtained regarding the use of SZC and patiromer to assist disease-modifying therapy, particularly MRA.

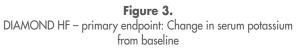
The PRIORITIZE HF trial results showed no statistically significant difference between SZC and placebo in the various RAASi treatment categories at three months.<sup>1</sup> Nevertheless, there was an increase in MRA up-titration in the SZC group. In addition, the mean serum potassium concentration was quantitatively lower in the SZC group, despite a larger proportion of patients reaching the MRA dosage target. This was well tolerated, with a minimal incidence of adverse events associated with oedema, no indication of an elevated risk of developing HF, and no cases of severe hypokalaemia.

The DIAMOND HF trial was designed to evaluate patiromer with control among patients with HFrEF and a history of hyperkalaemia receiving RAASi and MRA in optimal doses. Patiromer was able to maintain lower serum potassium levels and was associated with a lower incidence of severe hyperkalaemia compared with control. During the open-label run-in phase, the use of patiromer allowed for 85% of participants to be on optimized guideline-directed medical doses of RAASi in this trial.<sup>2</sup>

<sup>1</sup> PRIORITIZE HF was stopped early due to COVID and was under enrolled (underpowered). Results are exploratory.

<sup>2</sup> this data is from the open-label run-in phase in which all patients received patiromer while their RAASi was uptitrated







Finally, the REALIZE-K is a prospective, double-blind, placebocontrolled randomized trial enrolling symptomatic HFrEF patients on guideline-directed medical therapy with either hyperkalaemia or at high risk for hyperkalaemia during MRA titration. This ongoing Phase IV trial is evaluating the efficacy and safety of SZC in patients with HFrEF who have been optimally treated with spironolactone. All patients, whether at high risk of hyperkalaemia or with concurrent hyperkalaemia, are administered SZC as needed to facilitate the up-titration of MRA. The primary endpoint is to evaluate the efficacy of SZC compared to placebo in keeping normokalaemia while on spironolactone ≥25 mg daily without hyperkalaemia rescue therapy. Several safety secondary objectives are also potassiumrelated, such as comparing the SZC and placebo arms for time to the first hyperkalaemia event during the treatment phase and dose reduction or drug cessation due to hyperkalaemia.

Written by Jasna Trbojevic-Stankovic. All the speakers reviewed and approved the content.

## **KEY POINTS**

- Based on data from landmark trials, CKD and HF treatment guidelines suggest that RAASi should be initiated and titrated to the highest tolerated dose to improve patient outcomes.
- 2 Despite the proven benefits of RAASi therapy, hyperkalaemia continues to be a barrier and can result in dose reduction or discontinuation, leading to worse patient outcomes, including an increased mortality risk.
- 3 Different guidelines discuss managing hyperkalaemia with potassium binders, so that patients may achieve and maintain optimal RAASi therapy.
- **4** Sodium zirconium cyclosilicate can be used to treat hyperkalaemia while optimizing guideline-recommended RAASi therapy.
- 5 The ongoing REALIZE-K study is expected to provide more data on the efficacy and safety of SZC in HFrEF patients treated with spironolactone.



## **Further readings**

- 1. Kidney Disease: Improving Global Outcomes (KDIGO) Diabetes Work Group. KDIGO 2020 Clinical Practice Guideline for Diabetes Management in Chronic Kidney Disease. Kidney Int. 2020;98(4S):S1-S115. doi: 10.1016/j.kint.2020.06.019. PMID: 32998798.
- Kidney Disease: Improving Global Outcomes (KDIGO) Blood Pressure Work Group. KDIGO 2021 Clinical Practice Guideline for the Management of Blood Pressure in Chronic Kidney Disease. Kidney Int. 2021;99(35):S1-S87. doi: 10.1016/j.kint.2020.11.003. PMID: 33637192.
- McDonagh TA, Metra M, Adamo M; ESC Scientific Document Group. 2021 ESC Guidelines for the diagnosis and treatment of acute and chronic heart failure. Eur Heart J. 2021;42(36):3599-3726. doi: 10.1093/eurheartj/ehab368. Erratum in: Eur Heart J. 2021 Oct 14; PMID: 34447992.
- 4. Kovesdy CP. Management of hyperkalaemia in chronic kidney disease. Nat Rev Nephrol. 2014;10(11):653-62. doi: 10.1038/ nrneph.2014.168. Epub 2014 Sep 16. PMID: 25223988.
- Heidenreich PA, Bozkurt B, Aguilar D; WRITING COMMITTEE MEMBERS. 2022 American College of Cardiology/American Heart Association/Heart Failure Society of America Guideline for the Management of Heart Failure: Executive Summary. J Card Fail. 202;28(5):810-830. doi: 10.1016/j.cardfail.2022.02.009. Epub 2022 Apr 1. PMID: 35378259.
- Linde C, Bakhai A, Furuland H, Evans M, McEwan P, Ayoubkhani D, Qin L. Real-World Associations of Renin-Angiotensin-Aldosterone System Inhibitor Dose, Hyperkalemia, and Adverse Clinical Outcomes in a Cohort of Patients With New-Onset Chronic Kidney Disease or Heart Failure in the United Kingdom. J Am Heart Assoc. 2019;8(22):e012655. doi: 10.1161/JAHA.119.012655. Epub 2019 Nov 12. Erratum in: J Am Heart Assoc. 2019 Dec 3;8(23):e014500. PMID: 31711387; PMCID: PMC6915283.
- Palmer BF, Carrero JJ, Clegg DJ, et al. Clinical Management of Hyperkalemia. Mayo Clin Proc. 2021;96(3):744-762. doi: 10.1016/j. mayocp.2020.06.014. Epub 2020 Nov 5. PMID: 33160639.
- 8. Dunn JD, Benton WW, Orozco-Torrentera E, Adamson RT. The burden of hyperkalemia in patients with cardiovascular and renal disease. Am J Manag Care. 2015;21(15 Suppl):s307-15. PMID: 26788745.
- Noel JA, Bota SE, Petrcich W, et al. Risk of Hospitalization for Serious Adverse Gastrointestinal Events Associated With Sodium Polystyrene Sulfonate Use in Patients of Advanced Age. JAMA Intern Med. 2019;179(8):1025-1033. doi: 10.1001/jamainternmed.2019.0631. Erratum in: JAMA Intern Med. 2020 Feb 24;: PMID: 31180477; PMCID: PMC6563537.
- Burton JO, Coats AJ, Kovesdy CP, Palmer BF, Piña IL, Rosano G, Sood MM, Zieroth S. An international Delphi consensus regarding best practice recommendations for hyperkalaemia across the cardiorenal spectrum. Eur J Heart Fail. 2022 Jul 5. doi: 10.1002/ejhf.2612. Epub ahead of print. PMID: 35791065.